



Work Programme-SSWA

In line with the ESCAP Commission Mandates the SRO provides analytical work, policy advocacy, technical assistance and capacity building on the following South and SW Asia themes:

- Inclusive growth and MDGs
- Connectivity, trade and transport facilitation and regional economic integration

Trade Facilitation

- Regional cooperation for food and energy security
- Implementation of Istanbul Programme of Action and Almaty Programme of Action

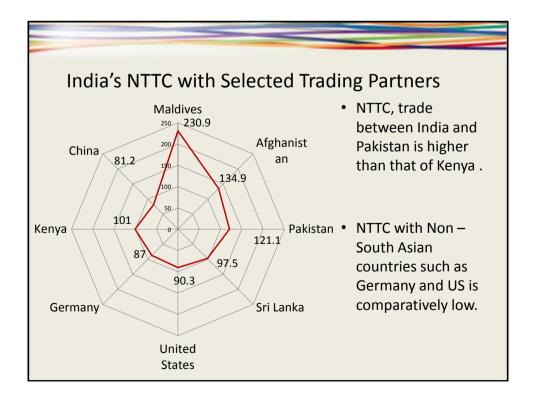


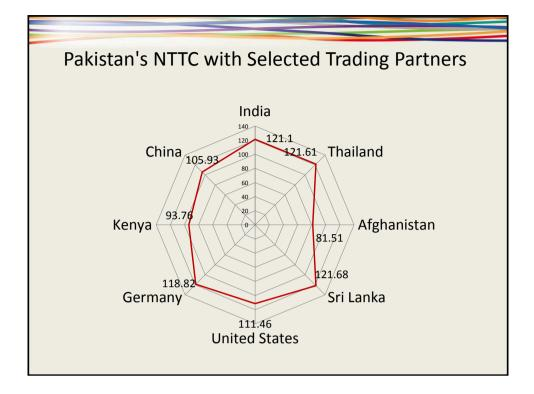


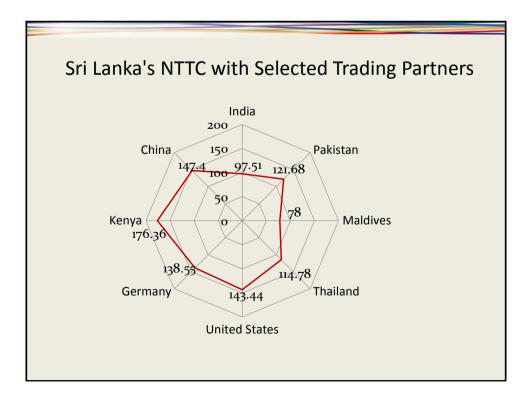
Non Tariff Trade Cost of Selected Regions						
http://data.worldbank.org/data- catalog/trade-costs-dataset	Region	ASEAN-4	East Asia-3	NC Asia	SAARC-4	EU-3
$\frac{\text{Intra and extra regional}}{\text{non-tariff trade costs}} \rightarrow$						
 (NTTC) 2007-2010 NTTC between East Asia 3 (China, Republic Korea and Japan) amounting to a 52% tariff equivalent are among the lowest in the world 	ASEAN-4	75% (3.1%)	78% (7.7%)	381% (7.9%)	126% (0.7%)	110% (6.6%)
	East Asia- 3	78%	52%	221% (- 12.1%)	125%	86%
 after EU3 (46%) SAARC-4 lagging behind in intra- regional trade cost - second highest NTTC (105%) after North and Central 	N-C Asia	381% (7.9%)	221% (- 12.1%)	141% (0.5%)	261% (- 13.1%)	166% (-4.9%)
 Asia SAARC-4 = Bangladesh, India, Pakistan and Sri Lanka – doesn't include landlocked Nepal, Bhutan, Afghanistan Room for Improvement in S. Asia! 	SAARC-4	126% (0.7%)	125% (1.9%)	261% (- 13.1%)	105%	115% (6.0%)
	EU-3	110% (6.6%) Sourc	86% (-5.6%) æ: ESCAP – W	,	115% (6.0%) de Cost Databa	46% (-0.4%)

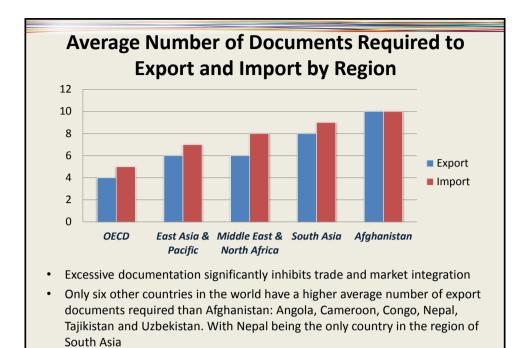
India's Intra and Extra Regional Bilateral Trade Costs Selected Trading Partners .						
Trade from India to:	2010 Non- Tariff Total Trade Costs	2010 Total Trade Cost + Tariffs	% of tariff on total trade costs	• Non- Tariff Trade Cost on India's trading partners significantly outweighs tariff barriers.		
Maldives Afghanistan Pakistan Sri Lanka United States	230.9 134.9 121.1 97.5	264.4 161.8 145.1 107.4 102.7	12.7% 16.6% 16.5% 9.2% 12.1%	• NTTC for bilateral trade flows between India and Maldives is 230.9 but the tariff cost is only 12.7% of total Trade cost .		
Germany Kenya China	90.3 87.0 101.0 81.2	102.7 100.7 125.1 98.0	12.1% 13.6% 19.3% 17.1%	• In case trade between Sri Lanka and India both NTTC and tariff cost comparatively low.		

E



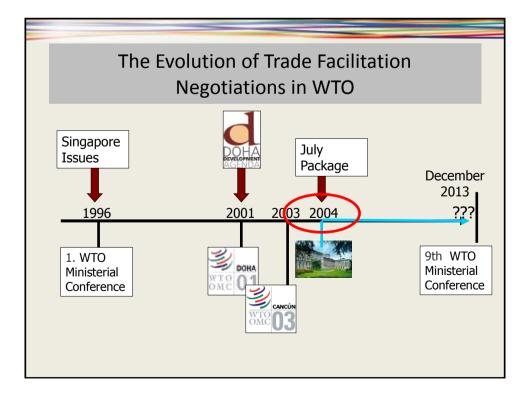


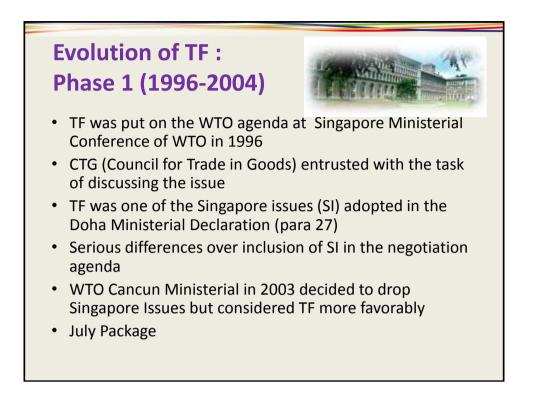




Why Global Agenda on TF is important?						
Potential long-term payoffs from the world trade agenda						
Agenda Topic	Exports Gains (billions)	Exports -Jobs Supported (millions)	GDP Increase \$billions			
Trade facilitation	1 043	20,6	96			
International services	1 129	8,6	1 03			
International digital economy	178	3,7	147			
DFQF market access	8	0,7	7			
Agricultural subsidies	5	0,1	Ę			
Food export controls*	n.a.	n.a.	45			
Environmental goods and services	10	0,3	ç			
Total	2 374	34,	1 2 21			
Source: Hufbauer, Gary & Schott, Jeffery (2013 Payoff from the World Trade Agenda 2						

Trade and Economic Gains from Improvement in Trade Facilitation								
	Estimated Export gains from TF improvements			Two-way trade gains (in	Total Estimated	GDP Increase		
	Perce	ent	\$ (in	BN)	BN)	Jobs	(in BN)	
	<u>World</u>	<u>PIIE</u>	<u>World</u>	<u>PIIE</u>		Supported (thousands)		
	<u>Bank</u>		<u>Bank</u>			· · ·		
South Asia	2.9	1.5	10	5	10	613	5	
East Asia	19.8	9.9	534	267	534	11081	246	
Middle East and North Africa	20.0	10.0	30	15	30	188	14	
Latin America and Caribbean	29.5	14.8	301	151	301	2935	138	
East Europe and Central Asia	16.7	8.4	202	101	202	2172	93	
Sub –Saharan Africa	27.0		60 ce: Hufbau ce: Agenda 2	•	60 Schott, Jeffery (2013	1035 B). Payoff from	28 the World	








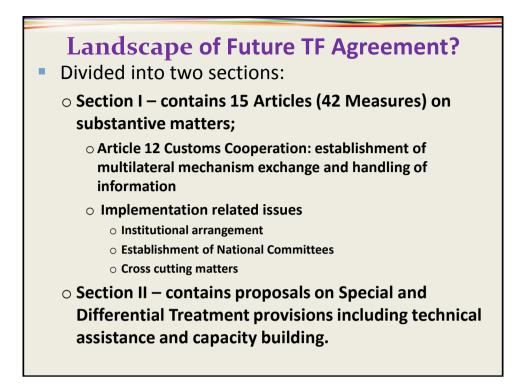
Phase 2 (2004-2009) Negotiating Group on Trade Facilitation (NGTF) First generation proposals Technical pillar – 3 GATT articles and customs cooperation Development pillar – S&D component Hong Kong Ministerial Second and third generation proposals Self Assessment of Needs and Priorities Draft Consolidated Negotiating Text (December 2009)

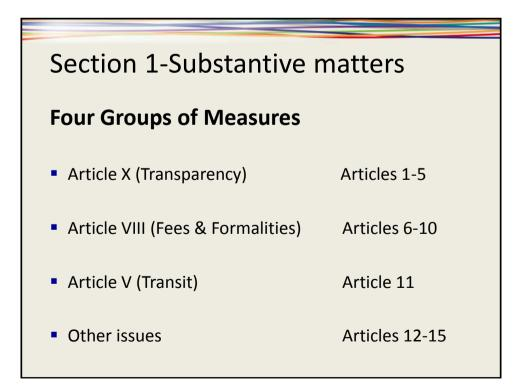


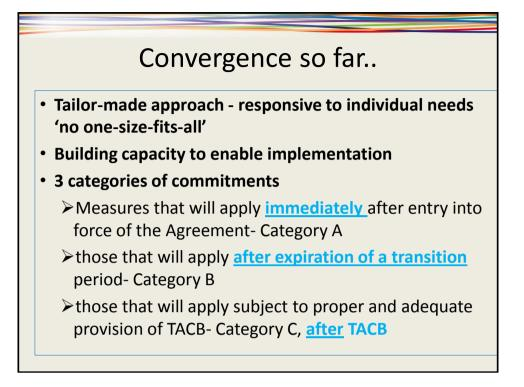
- 14 revisions of the Draft Consolidated Negotiation Text (DCNT)- TN/TF/W/165
- Thoughts on early Harvest
- Linkages with other areas of DDA
- Obligatory vs. Best Endeavor
- Technical assistance vs Financial assistance



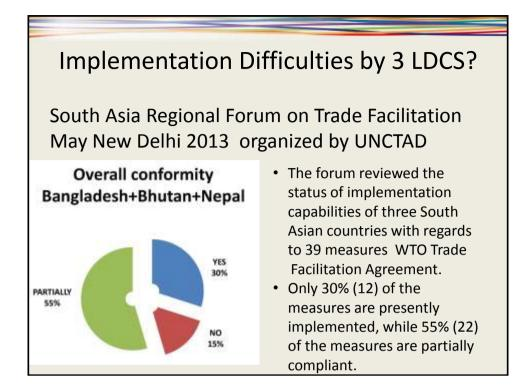


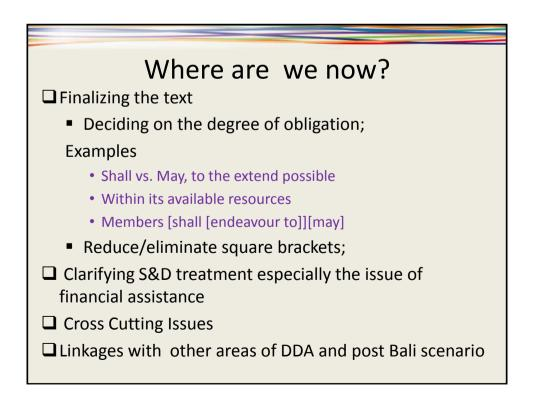












Standalone Agreement on TF at Bali? Two "sticking Points" Willingness to delink from other Doha negotiation issues External balance with other issues LDC issues Agriculture ? Need to strike an internal balance between 3 key pillars of negotiation Equal level of commitment for Multilateral Mechanism for Exchange and Handling of information amongst WTO Members Credible commitment for SDT beyond traditional transition periods with components on TA and CB



The Way Forward?

Need Political Will

The recipe for success is to continue domestic reforms in line with national development objective and by aligning national, regional and multilateral TF initiatives

